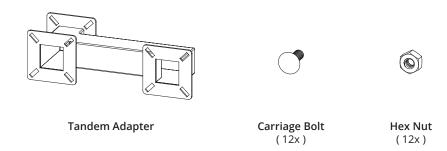
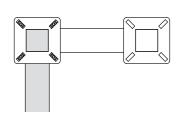
## IN THE BOX

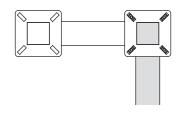
Make sure you have everything shown here.



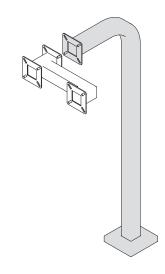
## MOUNTING OPTIONS

The Tandem Adapter can be attached to your pedestal in multiple orientations based on your particular needs.









**Default Orientation** 

**Reverse Orientation** 

INSTALLATION

- 1. Attach Tandem Adapter to gooseneck pedestal using 4 carriage bolts and 4 hex nuts in an orientation shown above.
- 2. Fish all wiring up through pedestal into adapter and then into units when attaching.
- 3. Attach first unit to either available mounting plate using 4 carriage bolts and 4 hex nuts, fastening hex nuts inside unit for added security.
- 4. Attach second unit to either available mounting plate using 4 carriage bolts and 4 hex nuts, fastening hex nuts inside unit for added security.

