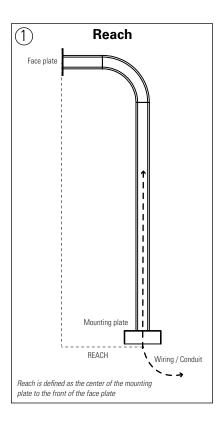
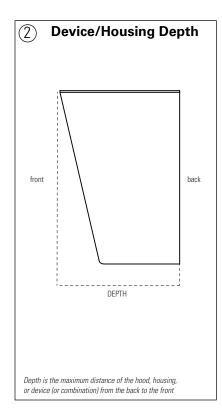


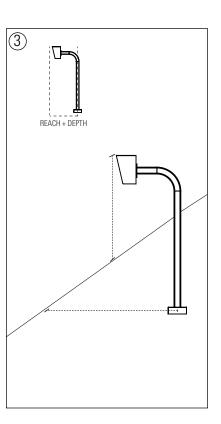
Find the right distance to mount the pedestal from the curb / vehicle

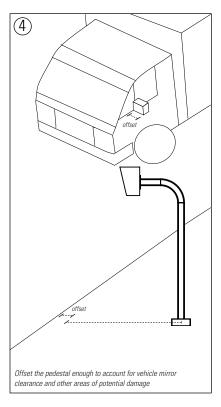


- 1) Find the reach of the pedestal
- ② Find the maximum depth of the hood, housing, or device (or combination of these)
- 3 Add the reach and device depth
- 4 Offset pedestal enough to clear vehicle mirrors or other potential points of damage









This information is not intended to be all-inclusive and is given for general reference only. Please check the product data sheet or your actual pedestal to verify layout and dimensions before installation. The installer is responsible to check all dimensions prior to and during installation to account for actual conditions present on the particular install site.